## For the Members of Alberta Refrigeration Industry Pension Plan

## 2019 ANNUAL REPORT

## Directory

The Alberta Refrigeration Industry Pension Trust Fund 16214 – 118 Avenue, Edmonton, Alberta T5V 1M6 Phone: (780) 452-1331 Fax: (780) 487-4063 Website: <u>www.albertarefrigeration.com</u> Employment Pension Plans Act Registration Number – 0422972 Income Tax Act Registration Number – 0422972

#### **Board of Trustees**

<u>Co-Chairmen</u> Bryan Rooney Tom Wilkinson

| <u>Union Trustees</u> | CLRA Trustees |
|-----------------------|---------------|
| Robert Taylor         | Court Deedo   |
| Brian Hearn           | Matt Smith    |

#### **Administration Services Provider**

McAteer - Employee Benefit Plan Services Limited

#### Auditor

BDO Canada, Edmonton, Alberta

#### Legal Counsel

Lawson Lundell LLP, Vancouver, British Columbia

#### **Investment Managers**

Bentall Kennedy Investment Management, Vancouver, British Columbia Brookfield Asset Management Inc. Toronto, Ontario Clairvest Group Inc., Toronto, Ontario DRC Capital LLP., London, England Greystone Managed Investments Inc., Regina, Saskatchewan Leith Wheeler Investment Counsel Ltd., Vancouver, British Columbia QV Investors Inc., Calgary, Alberta Trez Capital Asset Management, Toronto, Ontario MB Global Partners, New York, New York, USA Macquarie Infrastructure Corporation, Sydney, Australia Morgan Stanley, New York, New York, USA PH&N / RBC, Toronto, Ontario Third Eye Capital, Toronto, Ontario White Oak Global Advisors, San Francisco, California, USA

#### Custodian

CIBC Mellon Trust Company, Calgary, Alberta

#### Actuary

Segal Group, Edmonton, Alberta

#### **Investment Counsel**

Ellement Consulting Group, Winnipeg, Manitoba

#### ALBERTA REFRIGERATION INDUSTRY PENSION PLAN AND PENSION TRUST FUND

#### CONTENTS

| REPORT OF THE BOARD OF TRUSTEES   | 1  |
|---|----|
| VALUATION SECTION OF THE<br>ALBERTA REFRIGERATION INDUSTRY PENSION PLAN | 3  |
| AUDITED FINANCIAL REPORTS   | 9  |
| SUPPLEMENTARY FINANCIAL INFORMATION (UNAUDITED)                         | 18 |

# Report of the Board of Trustees

The Alberta Refrigeration Industry Trustees are pleased to present the Pension Trust Fund Annual Report to its Members for the fiscal year ended December 31, 2019. The 2019 Annual Report provides an accounting to the Members of the highlights and activities for the Fund from January 1, 2019 to December 31, 2019.

## **Board of Trustees**

The Settlors of the fund (UA Local Union 488 and the Construction Labour Relations Association of Alberta) agreed to reduce the number of Trustees on the board from 8 to 6 (3-union trustees and 3-contractor trustees).

Our Trust Agreement is the key governance document for the Fund and sets out the roles and responsibilities of the Trustees. The Trust was last amended in June 2018; the most notable change was the ability of the Fund to operate with a reduced number of Trustees.

The Board elects its own Co-Chairmen each year and all decisions made by the Board require a majority vote of the Trustees.

The Board of Trustees met 4 times in 2019.

## Pension Trust Fund

As at December 31, 2019 the Pension Fund had \$130.9 million in net assets available for benefits with an accumulated surplus of \$32.6 million and a going concern ratio of 133%. At the end of the 2018 fiscal year, the Fund had net assets available for benefits of \$120.9 million.

The Plan performed an actuarial valuation in 2019 and it is important to note that the actuarial investment earnings assumption of the plan is 5.75%.

For the year ended December 31, 2019 the Fund earned a rate of return of 9.66% net of all fees.

For more information about the Pension Plan's funding status at the end of December 2019, reference should be made to the Financial Statement and Actuarial sections of this Report.

Through contributions the Fund had 1.008 million pension hours being accrued by Members for the year ended December 31, 2019.

Our commitment to the Members is to protect the benefits provided to you by the Pension Plan. We strive to accomplish this protection by continuing to manage the Pension Plan under a prudent investment strategy and to bring into play all the resources we believe are appropriate to be a financially secure pension plan in the Province of Alberta.

The Trustees always use caution when examining the Plan's economic assumptions. We believe that taking this approach helps to reduce the risk Plan Members bear. Additionally, the Trustees have engaged our Actuary to produce additional forecast information to help make better-informed long-term decisions. Pension benefits are always target benefits – they can change if funding cannot meet legislated standards.

Conservatism in our economic assumptions should provide some margin to protect the Plan in times of economic uncertainty. We must balance conservatism in funding against the benefits the Plan can provide. The Trustees believe that their processes have helped Members to be confident in the benefits provided by the Plan.

Diversification of the Fund's assets is critical to the success of the Plan and Fund. The Trustees continue to review the Pension Fund's investment manager structure and asset mix. Our review is always conducted using the due diligence information available and the guidance of the Plan's professional advisors. The Fund's asset mix is set with an understanding of the Plan's liabilities. Our asset mix also takes into consideration the risk and return profiles of major asset classes.

The Trustees regularly review, and amend when deemed necessary, the Statement of Investment Policies and Procedures (SIPP). The SIPP was last amended in May 2019 with some minor changes and updates of little significance.

All the Fund's investments are managed by professional investment managers. The investment managers are measured on an ongoing basis and compared to their peers by an independent party. The Trustees regularly meet with all the investment managers.

### **General Comments**

We certainly value all the services delivered to the beneficiaries by our knowledgeable front-line administration staff, from general inquiries to the preparation and delivery of retirement documents and benefits. The Trustees thank all our service providers who continue to administer this Plan with care and diligence for our members.

Your Board of Trustees believes in the value of good governance practices and procedures. We have dedicated and welleducated Trustees that are passionate about ensuring that Members continue to receive valuable benefits that are sustainable over the long term.

Submitted on behalf of the Trustees by,

**Bryan Rooney** 

,W

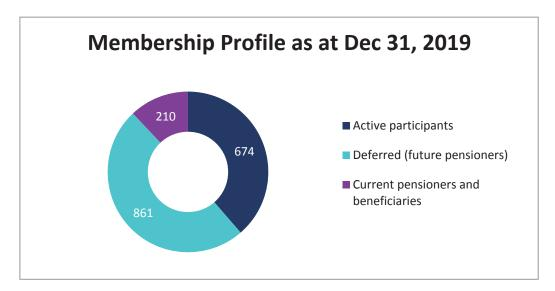
Tom Wilkinson, P.Eng, BASc

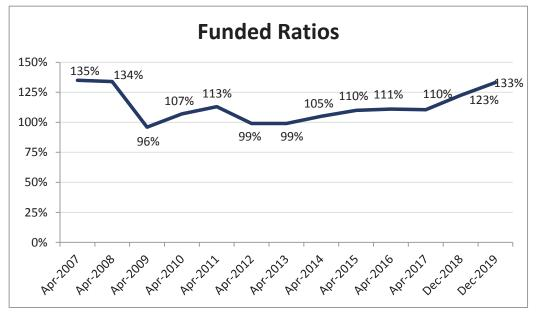
Co-Chairmen, ARI Board of Trustees

## **Alberta Refrigeration Industry Pension Plan**

| Year at a Glance   |   |
|--|---|
| <ul> <li>Asset value: \$130.9 mill</li> </ul>                  | <ul> <li>Estimated Funded ratio: 133%</li> </ul>      |
| <ul> <li>Estimated pension obligations: \$98.3 mill</li> </ul> | <ul> <li>Total Plan membership: 1,745</li> </ul>      |
| <ul> <li>Estimated Funding surplus: \$32.6 mill</li> </ul>     | <ul> <li>Total participating employers: 38</li> </ul> |

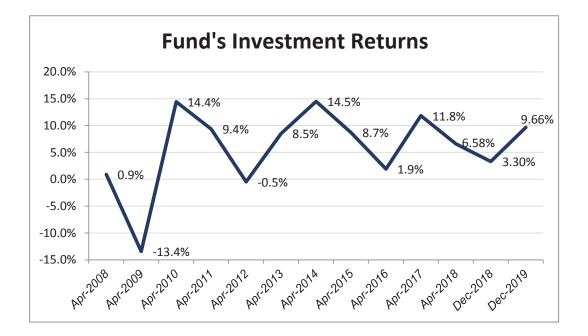
The last actuarial valuation was prepared with an effective date of December 31, 2019. The pension obligation, funding margin and funded ratio shown in the table above and later in this report are based on the draft Actuarial Valuation and Review as at December 31, 2019.

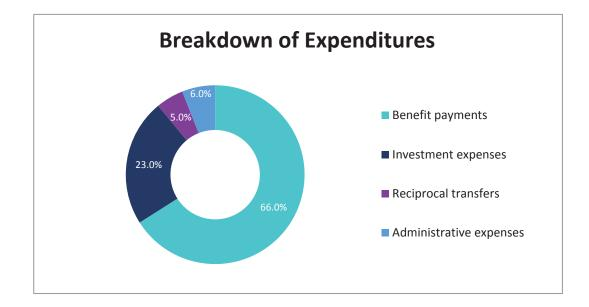






| Asset Class     | Target<br>Allocation | Asset Class    | Target<br>Allocation |
|-----------------|----------------------|----------------|----------------------|
| Canadian equity | 10.0%                | Private debt   | 25.0%                |
| Foreign equity  | 10.0%                | Real estate    | 12.5%                |
| Domestic bonds  | 10.0%                | Infrastructure | 12.5%                |
| Mortgages       | 10.0%                | Private equity | 10.0%                |





★ Segal Group

## **Plan Benefits**

Where your employer is making contributions to the Plan at the standard rate for refrigeration mechanics, the Plan currently credits members with a fixed amount of pension for every covered hour of employment. The following table illustrates the amount of additional pension earned for varying levels of reported hours.

| <b>Reported Hours Over Plan Year</b> | Monthly Pension Credited |
|--------------------------------------|--------------------------|
| 500                                  | \$30.00                  |
| 1,000                                | 67.50                    |
| 1,500                                | 105.00                   |
| 2,000                                | 142.50                   |
| 2,500                                | 180.00                   |

If contributions are being remitted at a different rate, as is the case for apprentices where the contributions are pro-rated, the monthly pension credited is adjusted on a proportionate basis.

Members are eligible to retire on their full pension if retirement occurs after age 65. Retirement is permitted as early as age 55, but the monthly pension amount is reduced to reflect that it will be paid for a greater number of years. Please refer to the pension booklet for early unreduced pension commencement options. Members who cease participating in the Plan prior to age 55 are provided with an opportunity to transfer the commuted value of their pension entitlement to a locked-in RRSP. If a member dies prior to retiring, the commuted value of the pension is paid to the member's spouse or beneficiary.

## **Plan Funding**

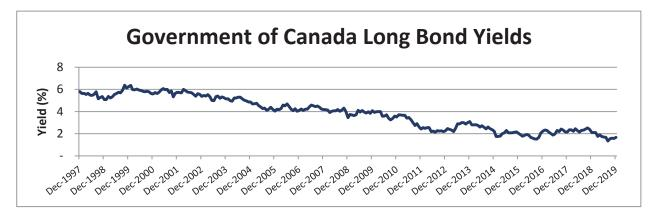
The Plan's financial position is measured periodically by an actuary engaged by the Board. As at December 31, 2019, the Plan was fully funded on a going concern basis. This means that the Plan's current assets, along with future contributions and investment income, are expected to be sufficient to pay all past pensions earned to December 31, 2019 and pensions to be earned in the future. Note however that pensions are not guaranteed. The on-going health of the Plan is reliant on certain levels of future investment income and other expectations about the future.

Should the Plan's future investment returns fall short of expectations, or should the Plan encounter other adverse experience, it is possible that pension benefits could be reduced. Since the Plan's inception over 35 years ago, no members' accrued benefits have ever been reduced. One of the Board's key objectives is the prudent governance of the Plan, such that the likelihood of a benefit reduction ever being required for financial reasons is minimized.

The solvency ratio is a secondary measure of a Plan's financial position. The solvency ratio measures the extent to which all benefits accrued in the Plan would be settled (in the market) in the event the Plan were immediately shut down (wound-up). The Plan's solvency liabilities are determined using reference to long-term Government of Canada bond rates. Pension liabilities change in the opposite direction of interest rate movements. That is, liabilities decrease as



interest rates increase. However, the decline in Government of Canada bond rates over the years has been increasing the Plan's solvency liabilities.



The Plan's solvency ratio as at December 31, 2019 was 95%. This means that if the Plan had been wound-up on December 31, 2019, all Plan benefits would have been subject to a 5% reduction. The Board notes that there is no intent to wind-up the Plan anytime in the future. Even so, the Board will continue to measure and monitor the solvency ratio. While this Plan does not fund its solvency deficit since the Alberta Regulator has granted this Plan a solvency moratorium, the Trustees have allocated additional amounts to the Fund to ensure future benefit security. The Board's primary focus remains on the prudent management of the Plan for the benefit of all current and future Plan participants.

The following table illustrates the solvency liability associated with a 60-year old pensioner receiving \$1,000 per month. As you can see, the cost has increased by 64% over the last 20 years and has gone up by 31% in the last ten years alone. We note that the pension regulators prescribe the assumptions such as interest rates and life expectancy to be used in solvency valuations leaving the Board absolutely no control over these costs.

| Date Calculated   | Solvency<br>Liability | Increase<br>(Decrease) from<br>5 Years Prior | Increase Since<br>1999 |
|-------------------|-----------------------|--|------------------------|
| December 31, 1999 | \$134,000             | n/a  | n/a                    |
| December 31, 2004 | \$154,000             | 15%  | 15%                    |
| December 31, 2009 | \$168,000             | 9%   | 25%                    |
| December 31, 2014 | \$225,000             | 34%  | 68%                    |
| December 31, 2019 | \$220,000             | (2%)   | 64%                    |

★ Segal Group

## **Plan Amendments**

There were no amendments to the Plan during the period since December 31, 2019,

## **Plan Documents**

The report was prepared by the Board to provide all participants with the Plan's key highlights. Additional and more detailed information can be obtained and can be made available for examination pursuant to section 43 and 46 of the Employment Pensions Plans Act at the Administration Office located in the Local 488 building in Edmonton. Any participant seeking additional information can call Debbie Pawlick in the Administration Office at (780) 483-1591. Members outside of Edmonton can call toll free at (800) 227-6139.

The Board welcomes your feedback about this annual report and any additional information that could be considered for future annual reports. Please forward your suggestions and comments to the Administration Office.



Alberta Refrigeration Industry Pension Trust Fund Financial Statements For the year ended December 31, 2019

For the year ended December 31, 2019

|   | Contents |
|---|----------|
|   |          |
| Independent Auditor's Report                              | 2 - 3    |
| Financial Statements                                      |          |
| Statement of Financial Position                           | 4        |
| Statement of Changes in Net Assets Available for Benefits | 5        |
| Notes to Financial Statements                             | 6 - 17   |



Tel: 905 639 9500 Fax: 905 633 4939 Toll-Free: 888 236 2383 www.bdo.ca BDO Canada LLP 3115 Harvester Road, Suite 400 Burlington ON L7N 3N8 Canada

### Independent Auditor's Report

#### To the Trustees of Alberta Refrigeration Industry Pension Trust Fund

#### Qualified Opinion

We have audited the financial statements of Alberta Refrigeration Industry Pension Trust Fund (the "Fund" or "pension plan"), which comprise the statement of financial position as at December 31, 2019, and the statement of changes in net assets available for benefits for the year then ended, and notes to the financial statements, including a summary of significant accounting policies.

In our opinion, except for the possible effects of the matter described in the *Basis for Qualified Opinion* section of our report, the accompanying financial statements present fairly, in all material respects, the financial position of the Fund as at December 31, 2019, and the changes in its net assets available for benefits for the year then ended in accordance with Canadian accounting standards for pension plans.

#### Basis for Qualified Opinion

As agreed to by the Trustees of the Fund and in common with many pension plan audits, the scope of our audit was limited to the records of the Fund and therefore, did not extend to an examination of the payroll records of the contributing employers. Accordingly, our verification of contribution revenue was limited to the amounts recorded in the records of the Fund and we were not able to determine whether any adjustments might be necessary to contribution revenue and increase in net assets for the year ended December 31, 2019 and the eight month period ended December 31, 2018, assets as at December 31, 2019 and December 31, 2018 and net assets available for benefits as at January 1 and December 31 for the year ended December 31, 2019, and May 1 and December 31 for the eight month period ended December 30, 2018 was modified accordingly because of possible effects of this limitation in scope.

We conducted our audit in accordance with Canadian generally accepted auditing standards. Our responsibilities under those standards are further described in the *Auditor's Responsibilities for the Audit of the Financial Statements* section of our report. We are independent of the Fund in accordance with the ethical requirements that are relevant to our audit of the financial statements in Canada, and we have fulfilled our other ethical responsibilities in accordance with these requirements. We believe that the audit evidence we have obtained is sufficient and appropriate to provide a basis for our qualified audit opinion.

#### Responsibilities of Management and Those Charged with Governance for the Financial Statements

Management is responsible for the preparation and fair presentation of these financial statements in accordance with Canadian accounting standards for pension plans, and for such internal control as management determines is necessary to enable the preparation of financial statements that are free from material misstatement, whether due to fraud or error.

In preparing the financial statements, management is responsible for assessing the Fund's ability to continue as a going concern, disclosing, as applicable, matters related to going concern and using the going concern basis of accounting unless management either intends to liquidate the Fund or to cease operations, or has no realistic alternative but to do so.

Those charged with governance are responsible for overseeing the Fund's financial reporting process.



## Independent Auditor's Report (Continued)

#### Auditor's Responsibilities for the Audit of the Financial Statements

Our objectives are to obtain reasonable assurance about whether the financial statements as a whole are free from material misstatement, whether due to fraud or error, and to issue an auditor's report that includes our opinion. Reasonable assurance is a high level of assurance, but is not a guarantee that an audit conducted in accordance with Canadian generally accepted auditing standards will always detect a material misstatement when it exists. Misstatements can arise from fraud or error and are considered material if, individually or in the aggregate, they could reasonably be expected to influence the economic decisions of users taken on the basis of these financial statements.

As part of an audit in accordance with Canadian generally accepted auditing standards, we exercise professional judgment and maintain professional skepticism throughout the audit. We also:

- Identify and assess the risks of material misstatement of the financial statements, whether due to fraud or error, design and perform audit procedures responsive to those risks, and obtain audit evidence that is sufficient and appropriate to provide a basis for our opinion. The risk of not detecting a material misstatement resulting from fraud is higher than for one resulting from error, as fraud may involve collusion, forgery, intentional omissions, misrepresentations, or the override of internal control.
- Obtain an understanding of internal control relevant to the audit in order to design audit procedures that are appropriate in the circumstances, but not for the purpose of expressing an opinion on the effectiveness of the Fund's internal control.
- Evaluate the appropriateness of accounting policies used and the reasonableness of accounting estimates and related disclosures made by management.
- Conclude on the appropriateness of management's use of the going concern basis of accounting and, based on the audit evidence obtained, whether a material uncertainty exists related to events or conditions that may cast significant doubt on the Fund's ability to continue as a going concern. If we conclude that a material uncertainty exists, we are required to draw attention in our auditor's report to the related disclosures in the financial statements or, if such disclosures are inadequate, to modify our opinion. Our conclusions are based on the audit evidence obtained up to the date of our auditor's report. However, future events or conditions may cause the Fund to cease to continue as a going concern.
- Evaluate the overall presentation, structure and content of the financial statements, including the disclosures, and whether the financial statements represent the underlying transactions and events in a manner that achieves fair presentation.

We communicate with those charged with governance regarding, among other matters, the planned scope and timing of the audit and significant audit findings, including any significant deficiencies in internal control that we identify during our audit.

BDO CANADA UP

Chartered Professional Accountants, Licensed Public Accountants Burlington, Ontario June 23, 2020

| December 31   | 2019   | 2018  |
|---|--|---|
|   |  |   |
| Assets  |  |   |
| Investments (Note 2)<br>Cash<br>Contributions receivable<br>HST recoverable<br>Due from Alberta Refrigeration Industry<br>Benefit Trust Fund (Note 3) | \$135,449,630<br>2,915,288<br>587,822<br>26,779<br>1,700 | \$123,026,284<br>1,744,509<br>498,472<br>16,805<br>14,521 |
| Prepaid expenses  | 5,296  | 5,212   |
|   | 138,986,515  | 125,305,803   |
| Liabilities   |  |   |
| Accounts payable and accrued liabilities<br>Reciprocal contributions payable<br>Pension holdbacks (Note 4)  | 124,518<br>19,659<br>3,688,737                           | 120,730<br>25,200<br>4,242,718                            |
|   | 3,832,914  | 4,388,648   |
| Net assets available for benefits   | \$135,153,601  | \$120,917,155   |

## Alberta Refrigeration Industry Pension Trust Fund **Statement of Financial Position**

On behalf of the Board:

anas ı Trustee Trustee

The accompanying notes are an integral part of these financial statements.

## Alberta Refrigeration Industry Pension Trust Fund Statement of Changes in Net Assets Available for Benefits

|   | For the year<br>ended<br>December 31<br>2019                                     |  |
|---|--|--|
| Increase in assets  |  |  |
| Employer contributions<br>Reciprocal transfers  | \$ 5,432,312<br>249,431  | \$ 3,555,646<br>164,114  |
| Investment income (Note 5)  | 5,681,743<br>13,778,855  | 3,719,760<br>4,831,878   |
|   | 19,460,598   | 8,551,638  |
| Decrease in assets<br>Benefit costs   |  |  |
| Pension payments<br>Termination and other lump sum payments   | 2,473,968<br>1,129,141   | 1,502,751<br>1,297,842   |
| Total benefit payments  | 3,603,109  | 2,800,593  |
| Fund and plan management expenses (Note 6)<br>Administration<br>Conferences<br>Insurance<br>Investment services and custodial fees<br>Office and Sundry<br>Professional and consulting fees<br>Registration fees<br>HST recoverable | 61,775<br>17,242<br>20,920<br>1,277,896<br>19,350<br>228,610<br>4,694<br>(9,444) | 35,344<br>13,452<br>12,756<br>763,566<br>12,720<br>144,315<br>3,850<br>(7,505) |
| Total expenses  | 1,621,043  | 978,498  |
|   | 5,224,152  | 3,779,091  |
| Increase in net assets  | 14,236,446   | 4,772,547  |
| Net assets available for benefits, beginning of period  | 120,917,155  | 116,144,608  |
| Net assets available for benefits, end of period  | \$135,153,601  | \$120,917,155  |

The accompanying notes are an integral part of these financial statements.

#### December 31, 2019

#### 1. Significant Accounting Policies

#### Purpose of the Pension Plan

The purpose of the Alberta Refrigeration Industry Pension Trust Fund (the "Fund" or "pension plan") is to provide pension benefits to eligible members. The Fund's assets are invested in accordance with the Statement of Investment Policies and Procedures.

#### **Basis of Accounting**

These financial statements are prepared using Canadian accounting standards for pension plans. For accounting policies that do not relate to the Fund's investment portfolio, the Fund has elected to apply Canadian accounting standards for private enterprises.

These financial statements are prepared on the going concern basis and present the aggregate financial position of the Fund as a separate financial reporting entity independent of the participating employers and pension plan members. They are prepared to assist pension plan members and others in reviewing the activities of the Fund for the fiscal period but they do not portray the funding requirements of the pension plan or the benefit security of individual pension plan members.

The pension plan is a target benefit plan that specifies the expected benefits to be paid to members upon pension eligibility. Contributions are limited to amounts in the collective agreement and employers are not required to fund actuarially determined funding deficiencies that may occur from time to time. Rather, such actuarially determined funding deficiencies are addressed by options such as negotiating changes to the contribution levels specified in the collective agreement, making changes to the Fund's investment strategies and/or by making adjustments to benefits paid by the Fund.

#### Contributions

Contributions are recognized on an accrual basis in the accounts on the basis of hours as reported by contributing employers at rates set in the applicable collective agreements.

#### **Pension Benefits**

Pension payments are shown as expenditures in the year of payment.

An actuarial valuation was performed by Segal Consulting as at December 31, 2018 which showed an actuarial funding surplus of \$22,234,000 on a going concern basis and a solvency deficiency of \$9,220,000. The next required actuarial valuation would be performed no later than as at December 31, 2021.

#### December 31, 2019

#### 1. Significant Accounting Policies - (Continued)

#### Investments

Investments of the Fund are stated at fair value with any realized and unrealized gains reported in the Statement of Changes in Net Assets Available for Benefits. Transaction costs are expensed.

Where ascertainable, fair values are based on public market prices or quotations from investment dealers. Where public market prices or quotations are not ascertainable, fair values are derived using methods such as discounted cash flows, earnings multiples, appraisals, prevailing market rates for instruments with similar characteristics and other pricing models, as appropriate.

The fair value of cash and short-term investments approximates cost plus accrued interest due to their short-term nature. The fair value of investments managed by investment counsellors is based on closing quoted market prices. Pooled fund investments are valued at the unit values supplied by the pooled fund administrator, which represents the Fund's proportionate share of underlying net assets at fair values.

Investment transactions are recorded on a trade date basis.

Investment income includes interest, dividends, gain (loss) on sale of investments and fair value year end adjustments. Dividend income is recognized based on the ex-dividend date. Interest income is recognized on the accrual basis as earned. The gain (loss) on sale of investments is determined by the excess (shortfall) of proceeds over average cost of investments sold. The fair value adjustments represent the unrealized appreciation (depreciation) in fair value of the investments held at the year end less the related unrealized appreciation (depreciation) at the previous year end.

#### Foreign Currency

Foreign currency accounts are translated to Canadian dollars as follows:

At the transaction date, each asset, liability, revenue or expense is translated into Canadian dollars by the use of the exchange rate in effect at that date. At the year end date, monetary assets and liabilities are translated into Canadian dollars by using the exchange rate in effect at that date and the resulting foreign exchange gains and losses are included in income in the current period.

#### December 31, 2019

#### 1. Significant Accounting Policies - (Continued)

#### **Use of Estimates**

The preparation of financial statements in accordance with Canadian accounting standards for pension plans requires management to make estimates and assumptions that affect the reported amounts of assets and liabilities at the date of the financial statements, and the reported amounts of revenue and expenses during the year. Actual results could differ from those estimates as additional information becomes available in the future.

#### Income Tax Status

The pension plan is registered pursuant to the Alberta Employment Pension Plans Act and the Income Tax Act (Canada), and is not subject to income taxes.

#### 2. Investments

#### (a) Investments by Type

| investments by Type |               | 2019          |               | 2018          |
|---------------------|---------------|---------------|---------------|---------------|
|                     | Fair Value    | Cost          | Fair Value    | Cost          |
| Cash<br>Equities    | \$ 700,396    | \$ 700,600    | \$ 770,844    | \$ 771,213    |
| Canadian            | 12,588,404    | 12,959,217    | 11,215,031    | 14,018,813    |
| Foreign             | 12,978,469    | 12,994,401    | 11,474,907    | 11,767,334    |
| Private equity      | 13,226,112    | 10,304,468    | 13,250,167    | 8,963,768     |
| Fixed income        |               |               |               |               |
| Domestic bonds      | 16,947,089    | 16,447,450    | 17,856,275    | 17,950,953    |
| Mortgages           | 23,262,331    | 23,307,968    | 19,825,980    | 19,925,016    |
| Private debt        | 18,526,345    | 18,856,315    | 17,311,006    | 17,054,235    |
| Real Assets         |               |               |               |               |
| Real estate         | 18,667,182    |               | 17,935,167    | 15,372,946    |
| Infrastructure      | 18,270,472    | 16,895,183    | 13,905,880    | 13,529,928    |
| Foreign exchange    |               |               |               |               |
| forward contracts   | 282,830       | -             | (518,973)     | -             |
|                     | \$135,449,630 | \$128,049,399 | \$123,026,284 | \$119,354,206 |

#### (b) Reconciliation of fair value of investments

|   | 8 Month Period<br>Year ended ended<br>December 31 December 30<br>2019 2018         |
|---|--|
| Balance, beginning of period<br>Purchases, net of sales<br>Fair value adjustments | <pre>\$ 123,026,284 \$ 116,958,383 8,695,193 9,736,595 3,728,153 (3,668,694)</pre> |
|   | <b>\$ 135,449,630 \$</b> 123,026,284   |

- -

#### December 31, 2019

#### 2. Investments - (Continued)

#### (c) Investment Allocation

Percentage of total investments at fair value as reported by the custodian:

| _                 | Fund Policy<br>Range % | Target<br>% | 2019<br>% | 2018<br>% |
|-------------------|------------------------|-------------|-----------|-----------|
| Cash              | 0                      | 0.0         | 0.5       | 0.5       |
| Equities          |                        |             |           |           |
| Canadian equities | 5.0-20.0               | 10.0        | 9.3       | 9.1       |
| Foreign equities  | 5.0-20.0               | 10.0        | 9.6       | 9.3       |
| Private equities  | 0-15.0                 | 10.0        | 9.8       | 10.8      |
| Fixed income      |                        |             |           |           |
| Domestic debt     | 0-30.0                 | 10.0        | 12.5      | 14.4      |
| Mortgages         | 0-20.0                 | 10.0        | 17.2      | 16.1      |
| Private debt      | 10.0-30.0              | 25.0        | 13.8      | 14.1      |
| Real assets       |                        |             |           |           |
| Real estate       | 0-15.0                 | 12.5        | 13.8      | 14.5      |
| Infrastructure    | 0-15.0                 | 12.5        | 13.5      | 11.2      |
|                   |                        |             |           |           |
|                   |                        |             | 100.0     | 100.0     |

The actual asset allocation may differ from the target allocation due to assets in transfer or commitments made and not yet called up by the applicable investment manager.

#### (d) Commitments

The Fund has made an aggregate commitment for foreign infrastructure, public equity and debt, private equity and debt and real estate investments in the amounts of USD\$45,000,000 and GBP£2,500,000, of which USD\$34,798,632 and GBP£2,201,775 have been called. As a result, the Fund has outstanding commitments of USD\$10,201,368 and GBP£298,225 as at December 31, 2019.

The Fund has made an aggregate commitment for Canadian public equity and debt, private equity and debt and real estate investments in the amount of \$21,500,000, of which \$17,954,252 has been called. As a result, the Fund has an outstanding commitment of \$3,545,748 as at December 31, 2019.

#### 3. Due from Alberta Refrigeration Industry Benefit Trust Fund

The amount due from Alberta Refrigeration Industry Benefit Trust Fund (the "Welfare Fund") represents expenditures paid by the Fund on behalf of the Welfare Fund.

#### December 31, 2019

#### 4. Pension Holdbacks

The pension plan has a solvency funding deficiency and, pursuant to applicable pension legislation, was required to defer a portion of the payment for termination benefits. The amounts deferred bear interest at prescribed rates. The deferred amount, plus interest, is required to be paid at the earlier of five years from the date of the initial payment or the date upon which the pension plan is fully funded as prescribed in applicable pension legislation.

Effective December 1, 2017, the applicable legislation was amended so that there would be no further holdback required for benefits payable on/after December 1, 2017.

#### 5. Investment Income

|   | 8 Month Period<br>Year ended ended<br>December 31 December 31<br>2019 2018                       |  |  |  |  |  |  |
|---|--|--|--|--|--|--|--|
| Interest and other<br>Dividends<br>Gain on sale of investments<br>Unrealized fair value adjustments | <pre>\$ 3,656,253 \$ 3,454,984 1,455,488 979,980 4,938,961 4,065,608 3,728,153 (3,668,694)</pre> |  |  |  |  |  |  |
|   | <b>\$ 13,778,855</b> \$ 4,831,878  |  |  |  |  |  |  |

#### December 31, 2019

| 6. Fund an  | d Plan Managem  | ent Expenses |    |   |       |  |
|---|---|--------------|----|---|-------|--|
|   | -   |              |    | Year Ended<br>ecember 31<br>2019  | • • • | Ionth Period<br>Ended<br>ecember 31<br>2018                                    |
| Administ  | ration  |              | \$ | 61,775  | \$    | 35,344   |
|   | ent services and c<br>stment manageme<br>odial  |              |    | 1,245,506<br>32,390   |       | 737,386<br>26,180  |
|   |   |              | _  | 1,277,896   |       | 763,566  |
| Actu<br>Audi  | t<br>sulting  | g fees       |    | 70,845<br>32,931<br>98,231<br>26,603  |       | 27,222<br>27,339<br>61,227<br>28,527   |
|   |   |              |    | 228,610   |       | 144,315  |
| Bank<br>Conf<br>Com<br>HST<br>Insu<br>Print<br>Regi | (recovery)<br>c charges and inter<br>erences<br>puter maintenance<br>rebate<br>rance<br>ing and stationery<br>stration fees<br>phone, postage, co | 9            |    | 486<br>17,242<br>2,123<br>(9,444)<br>20,920<br>11,253<br>4,694<br>5,487<br>52,761 |       | 586<br>13,452<br>475<br>(7,505)<br>12,756<br>3,300<br>3,850<br>8,359<br>35,273 |
| Total   |   |              | \$ | 1,621,042   | \$    | 978,498  |

### 6.

#### December 31, 2019

#### 7. Financial Instrument Risks

The Fund may be exposed to a variety of financial risks including credit risk, liquidity risk and market risk (including currency risk, interest rate risk and other price risk) as a result of its investment activities. These risks have not changed from the prior year.

On March 11, 2020, the World Health Organization declared the outbreak of the coronavirus (COVID-19) pandemic resulting in economic uncertainties impacting the Fund's risks. At this time, the full potential impact of COVID-19 on the Fund is not known.

#### Credit Risk

*Credit risk* is the risk that the counterparty to a financial instrument will fail to discharge an obligation that is entered into with the Fund. The risk of default on transactions in listed securities is considered minimal, as the trade will fail if either party to the transaction does not meet its obligation. The Fund also has credit risk to the extent that contributions receivable are not collectible. The Fund manages this risk by closely monitoring delinquent contributors and ensuring late contributions and deviations are pursued.

While the Fund may be exposed to credit risk with respect to bonds, it manages this risk by diversifying fixed income investments by issuer, market and debt ratings as specified in the Fund's Statement of Investment Policies and Procedures. As at December 31, the Fund's fixed income investments (excluding mortgages and private debt) by credit rating are as follows:

|                                | 2019<br>Fixed Income<br>Investments                                       | % of<br>Total                  | 2018<br>Fixed Income<br>Investments   | % of<br>Total                  |
|--------------------------------|---|--------------------------------|---|--------------------------------|
| AAA<br>AA<br>BBB<br>BB<br>< BB | \$ 3,733,383<br>4,757,895<br>4,365,043<br>2,539,987<br>703,870<br>846,911 | 22<br>28<br>26<br>15<br>4<br>5 | \$ 3,028,424<br>5,069,396<br>4,753,340<br>3,221,272<br>1,057,091<br>726,752 | 17<br>28<br>27<br>18<br>6<br>4 |
|                                | \$ 16,947,089   | 100                            | \$ 17,856,275   | 100                            |

As a result of the COVID-19 pandemic, and the economic uncertainty it has given rise to, the credit ratings of the Fund's fixed income investments may have deteriorated subsequent to year end.

#### Liquidity Risk

The Fund is also exposed to *liquidity risk* in the event that investments must be sold quickly. The Fund's assets are invested primarily in securities that are traded in an active market and can be readily disposed of as liquidity needs arise, assuming orderly markets.

The Fund's investments in infrastructure, real estate, private debt, private equity and mortgages may be exposed to higher degree of liquidity risk.

#### December 31, 2019

#### 7. Financial Instrument Risks - (Continued)

#### Market Risk

*Interest rate risk* arises from the possibility that changes in interest rates will affect the fair value of financial instruments. It arises when the Fund invests in interest-sensitive investments such as bonds and other fixed income investments that will fluctuate due to changes in prevailing levels of market interest rates. The Fund mitigates this risk by investing in interest-bearing investments with varying maturity dates in accordance with its Statement of Investment Policies and Procedures. As at December 31, the terms to maturity of interest-bearing investments (excluding mortgages and private debt) is as follows:

| December 31, 2019<br><u>(</u> millions)   | 1  | Less<br>than<br>year   | 1 - 5<br>years | 5 - 10<br>years | > 10<br>years | Total         |
|---|----|------------------------|----------------|-----------------|---------------|---------------|
| Cash and short-term notes<br>Fixed income | \$ | 2<br>1                 | \$<br>-<br>8   | \$<br>-<br>3    | \$<br>-<br>5  | \$<br>2<br>17 |
|   | \$ | 3                      | \$<br>8        | \$<br>3         | \$<br>5       | \$<br>19      |
| December 31, 2018<br>(millions)           |    | Less<br>than<br>1 year | 1 - 5<br>years | 5 - 10<br>years | > 10<br>years | Total         |
| Cash and short-term notes<br>Fixed income | \$ | 2<br>1                 | \$<br>-<br>8   | \$<br>-<br>4    | \$<br>-<br>5  | \$<br>2<br>18 |
|   | \$ | 3                      | \$<br>8        | \$<br>4         | \$<br>5       | \$<br>20      |

As at December 31, 2019, had prevailing interest rates decreased or increased by 1%, with all other variables held constant, net assets available for benefits would have increased or decreased by approximately \$1,700,000 (December 31, 2018 - \$1,400,000). In practice, actual results may differ from this sensitivity analysis and the difference could be material.

As a result of the COVID-19 pandemic, many governments around the world have adjusted interest rates to mitigate the economic impact of the pandemic. Such changes to interest rates could have a material impact on the fair value of the Fund's interest bearing investments.

*Currency risk* is the risk that the value of a financial instrument will fluctuate due to changes in foreign currencies. The Fund's holdings in foreign currency investments are summarized in Note 2. This risk is partially mitigated by the use of foreign exchange forward contracts. As at December 31, 2019, the Fund had entered into foreign exchange contracts with notional settlement amounts of \$31,775,703 with settlement dates in March 2020.

As at December 31, 2019, had the Canadian dollar appreciated or depreciated by 5% relative to other currencies, with all other variables held constant, net assets available for benefits would have decreased or increased, respectively by approximately \$800,000 (December 31, 2018 - \$900,000).

#### December 31, 2019

#### 7. Financial Instrument Risks - (Continued)

#### Market Risk - (continued)

As a result of the COVID-19 pandemic, and the global economic uncertainty it has given rise to, there has been significant volatility in global foreign exchange rates subsequent to year end. The effect of the changes in foreign exchange rates may have an impact on the fair value of the Fund's foreign currency investments in excess of the above sensitivity analysis.

*Other price risk* is the risk that the value of financial instruments will fluctuate as a result of changes in market prices, other than those arising from interest rate risk or currency risk, whether those changes are caused by factors specific to the individual financial instrument or its issuer, or factors affecting all similar financial instruments traded in a market.

The Fund manages market risk by diversifying investments in accordance with the Fund's Statement of Investment Policies and Procedures. As at December 31, 2019, had market prices, including those of the pooled equity funds, private equities/debt, infrastructure investments, mortgages, and real estate investments, increased or decreased by 10%, the net assets available for benefits of the Fund would have increased or decreased, respectively, by approximately \$7,600,000 (December 31, 2018 - \$6,800,000).

As a result of the COVID-19 pandemic, and the global economic uncertainty it has given rise to, there has been significant volatility in the global and domestic equity markets subsequent to year end. Accordingly, the overall downturn in equity markets since year end has had a negative impact on the fair value of the Fund's investments in excess of the above sensitivity analysis.

#### **Financial Instruments Fair Value Hierarchy**

Disclosure of a three-level hierarchy for fair value measurements based upon transparency of inputs to the valuation of an asset or liability as of the measurement date is required. The three levels are defined as follows:

Level 1:

For securities valued based on unadjusted quoted prices in active markets for identical assets.

Level 2:

For securities valued based on inputs, other than quoted prices in active markets for identical assets.

Level 3:

For securities valued based on inputs that are based on unobservable market data.

The following table represents a summary of investments held by level:

|   | 2019          | 2018          |
|---|---------------|---------------|
| Level 1 - equity pooled funds and cash                                      | \$ 26,267,269 | \$ 23,460,782 |
| Level 2 - short-term notes and fixed income, foreign currency<br>contracts  | 17,229,919    | 17,337,302    |
| Level 3 - private equity/debt, real estate, mortgages and<br>infrastructure | 91,952,442    | 82,228,200    |
|   | \$135,449,630 | \$123,026,284 |

#### December 31, 2019

#### 7. Financial Instrument Risks - (Continued)

#### Financial Instruments Fair Value Hierarchy - (continued)

The schedule below presents a reconciliation of Level 3 investments measured at fair value using unobservable inputs during the year. Fair value adjustments include realized and unrealized gains (losses) which are included in investment income.

|  | <b>2019</b> 20   | 018             |
|--|--|-----------------|
| Balance, beginning of period<br>Purchases<br>Sales<br>Realized gains included in investment income<br>Fair value adjustments | <pre>\$ 82,228,200 \$ 63,377,0<br/>11,377,624 22,977,1<br/>(6,811,867) (12,415,8<br/>5,794,184 6,133,0<br/>(635,699) 2,156,7</pre> | 68<br>37)<br>01 |
|  | <b>\$ 91,952,442</b>   | 00              |

There were no transfers between levels during the year.

#### 8. Capital Management

The Fund considers its capital to be its net assets available for benefits. The Fund's objective when managing its capital is to accumulate funds to provide retirement benefits to pension plan members, as further described in Note 9.

The Fund's ability to meet its objective is affected primarily by the level of retirement benefits provided, contributions negotiated in the applicable collective agreements and by the return on the Fund's investment assets, which are invested in accordance with the Fund's Statement of Investment Policies and Procedures, most recently amended and approved effective May 23, 2019 and within the applicable regulatory limits.

The Statement of Investment Policies and Procedures was established to ensure the Fund's assets are invested in a prudent and effective manner so that they will be sufficient to meet the obligations of the pension plan as they fall due. The trustees monitor investment managers to ensure that they achieve the expected returns relative to benchmark performance and to ensure the investment assets are invested within acceptable risk levels. The long-term overall investment objective of the Fund is to achieve a minimum annual rate of return of 5.75% per annum, representing the discount rate assumed in the pension plan's actuarial valuation. Actual results related to the Fund's investment portfolio are disclosed in Note 5.

There have been no changes in what the Fund considers to be its capital and there have been no significant changes to the Fund's capital management objectives, policies and processes in the year.

#### December 31, 2019

#### 9. Pension Plan Information

Description of Pension Plan Benefits

Actual benefits including conditions and limitations thereto are governed by the provisions of the Pension Plan Text and reference should be made to the Pension Plan Text for more detailed information, including details pertaining to the pension formula used to determine a retiring member's monthly benefit.

The following is a brief summary of the pension plan benefits:

The pension plan's registration number with Canada Revenue Agency and Alberta Treasury Board and Finance is 0422972.

All members, on whose behalf employers contribute, participate in the pension plan. Contributions to the pension plan are paid pursuant to collective agreements.

Pension plan members become eligible for full benefits on or after age 65 provided the member has applied in writing to the Trustees. Benefits are calculated as the sum of a member's past service benefit, and a member's membership service benefit. A member's past service benefit is equal to \$13.00 per month per year, up to a maximum of ten years, and were granted as a result of service before May 1, 1980. A member's monthly membership service is equal to \$0.075 multiplied by every covered hour of employment after the first 100 hours, after May 1, 2007. Prior to May 1, 2007, membership service benefits were calculated based on covered hours of employment during the plan year.

A member is eligible for an unreduced benefit if the member is age 60 with a minimum of 5 years credited service and the member is in good standing. A member can apply to receive a reduced benefit provided that the member is at least age 55 when application is made. Benefits are calculated in the same manner as for normal retirement, but are reduced, taking into consideration the number of months that the member is under age 60. Members may qualify for an unreduced pension at age 60 if the minimum number of years are reached and they are a member in standing with the Union. Normal retirement is at age 65 with no reduction.

The pension plan also pays benefits to the member's designated beneficiary in the event of the member's death before commencement of pension payments.

Members who terminate participation in the pension plan where less than 350 hours of employment were credited to the member in two pension plan years or such shorter period as prescribed by applicable legislation will be entitled to a deferred pension or be able to transfer the commuted value out of the Plan. Members who are not vested upon termination forfeit any benefits.

Persons whose contributions are governed by a reciprocal agreement with the Fund have contributions transferred to their home pension fund.

Members will earn a benefit in the Plan until December 1 in the calendar year in which they reach age 71.

No monthly pension or other benefits are guaranteed.

December 31, 2019

#### 10. Comparative Figures

Certain comparative figures have been reclassified to conform with the current year's presentation.

Alberta Refrigeration Industry Pension Trust Fund Supplementary Financial Information For the year ended December 31, 2019 (Unaudited)

## Alberta Refrigeration Industry Pension Trust Fund Contributions by Employers (Unaudited)

| For the year ended December 31                                  |      | 2019      | 2018            |
|---|------|-----------|-----------------|
| (with comparative figures for the eight month period ended Dece | mber | 31, 2018) |                 |
| 1577375 Alberta Ltd.  | \$   | 13,082    | \$<br>-         |
| 2146727 Alberta Ltd.  |      | 65,063    | 6,520           |
| Adnil Ventures Ltd.   |      | 18,766    | 10,937          |
| Advanced Refrigeration HVAC Inc.                                |      | 98,765    | 58,213          |
| Ainsworth Inc.  |      | 275,885   | 152,968         |
| Arpi's North Inc.   |      | 40,608    | 31,908          |
| Aspen Mechanical Ltd.   |      | 28,783    | 23,176          |
| BMP Mechanical Ltd.   |      | 6,794     | -               |
| Be Cool Mechanical Ltd.   |      | 14,834    | 13,506          |
| Black & McDonald Limited  |      | 169,612   | 97,586          |
| CTR Refrigeration and Food Store Equipment Ltd.                 |      | 282,306   | 218,050         |
| Canadian Base Operators Inc.                                    |      | 96,600    | 57,942          |
| Carmichael Engineering Ltd.                                     |      | 202,129   | 121,178         |
| Cimco Refrigeration Inc.  |      | 350,391   | 279,438         |
| Civeo Installations Employees LP                                |      | 95,169    | 36,820          |
| Cold Front Refrigeration Ltd.                                   |      | 65,275    | 57,343          |
| Coral Engineering Limited                                       |      | 263,696   | 149,012         |
| Corgan Industrial Ltd.  |      | -         | 7,515           |
| Cross Country Mechanical Ltd.                                   |      | 63,919    | 39,386          |
| D'Mello HVAC Inc.   |      | 24,201    | 18,005          |
| Daikin Applied Canada Inc.                                      |      | 24,447    | 19,580          |
| Excelair Mechanical Services Ltd.                               |      | 73,396    | 48,853          |
| FMR Mechanical Electrical Inc.                                  |      | -         | 29,330          |
| Gateway Mechanical Services                                     |      | 981,959   | 676,533         |
| Guthrie Mechanical Services Ltd.                                |      | 432,361   | 294,331         |
| HVAC Solutions Ltd.   |      | 90,085    | 75,397          |
| High Country Refrigeration                                      |      | 119,613   | 89,850          |
| Honeywell Limited   |      | 170,010   | 130,749         |
| Johnson Controls Ltd.   |      | 322,794   | 201,127         |
| LaFor Mechanical Ltd.   |      | 9,856     | - 201,127       |
| Lendrix HVAC Services Inc.                                      |      | 4,256     | _               |
| Loblaws Inc.  |      | 427,346   | 231,881         |
| Local 496 Calgary District Pipe Trades                          |      |           | 842             |
| Modern Niagara Western Inc.                                     |      | 105,279   | 35,862          |
| Refrigeration Workers' Group Retirement Trust                   |      | 3,438     | - 00,002        |
| Siemens Canda Limited   |      | 56,924    | 41,185          |
| Standard Mechanical Systems Limited                             |      | 156,151   | 108,537         |
| Streamline Mechanical L.P.                                      |      | -         | 1,176           |
| Superior Climate Strategies                                     |      | 5,852     | 13,146          |
| T & P Mechanical Services Ltd.                                  |      | 27,468    | 19,580          |
| TSE Technologies Inc.   |      | 29,568    | 19,712          |
| The U A Local 787 Pension Trust Fund                            |      |           | 1,089           |
| Trane Canada ULC  |      | 76,362    | 57,218          |
| Unified H.V.A.C Services Ltd.                                   |      | 8,624     | 6,272           |
| United HVAC Services  |      | 784       |                 |
| Vets Sheet Metal Ltd.   |      | 120,629   | 73,893          |
| Voris Chiefer Metal Eta.  |      | 9,232     |                 |
|   |      |           |                 |
|   | \$   | 5,432,312 | \$<br>3,555,646 |

Prepared solely for internal purposes without audit or review from information provided by management.

